

The BA307E loop powered 4/20mA indicator is a fourth generation instrument that is electrically and mechanically compatible with the earlier industry standard BA307C, but has a much larger full 4 digit display providing maximum visibility from a 96 x 48mm instrument. The new model has guaranteed performance between -40 & 70°C, dust certification and an even shorter enclosure depth than its predecessor. The scale card can easily be marked to show the units of measurement and be installed on-site without dismantling the indicator enclosure or removing it from the panel. If the units of measurement are not specified when the indicator is ordered, a blank scale card will be fitted

The main application of the BA307E is to display a measured variable in meaningful engineering units within a hazardous area. The zero and span of the display are independently adjustable allowing the indicator to be calibrated to display any linear variable represented by the 4/20mA signal. A root extractor and an adjustable sixteen segment lineariser enables the indicator to display flow and non-linear variables such as atank level in linear engineering units. For weighing applications a tare function is included.

A bold 15mm high 4 digit display provides maximum contrast and has a very wide viewing angle, allowing the BA307E indicator to be read easily in most lighting conditions over a wide temperature range. An optional factory fitted backlight is available for applications in poorly illuminated areas. The four digits, with three decimal points and a negative sign, may be configured to display any variable between -9999 and 9999.

IP66 front panel protection and a neoprene gasket to seal the joint between the indicator and the panel make the instrument suitable for use in areas that will be cleaned with a hose. To simplify installation and maintenance, the indicator has a removable terminal block allowing panel wiring to be completed before the BA307E indicator is installed.

International intrinsic safety certification permits the BA307E to be installed throughout the world. The 4/20mA input terminals comply with the requirements for *simple apparatus* which, together with the low voltage drop, allow the indicator to be connected in series with most intrinsically safe 4/20mA loops. The BA307E may also be installed in dust hazardous areas. All input safety parameters are the same or greater than those for the preceding BA307C, thus allowing the BA307E to safely replace the earlier model.

A backlight which may be loop or separately powered is available as a factory fitted option. It provides green background illumination allowing the display to be read at night or in poorly illuminated areas. When powered from the 4/20mA loop no additional intrinsically safe interface or wiring is required and the indicator input remains compliant with the requirements for *simple apparatus*. Powering from a separate supply produces a brighter backlight but requires an additional intrinsically safe interface and field wiring. Two backlights may be separately powered from one intrinsically safe interface.

**Optional dual alarm outputs** which can switch hazardous or safe area loads, such as sounders, beacons or solenoid valves, are available as a factory fitted option. The two galvanically isolated solid state alarm outputs may be independently conditioned as high or low alarms with normally open or closed outputs. Annunciators on the display show the status of both alarm outputs.

Reliability is ensured by component conformal coating, protection from incorrect connection and radio frequency interference. The indicator has been subjected to vibration testing and is supported by a three year guarantee.

**Other models** in this range include the BA327E which has a similar specification with five 11mm high digits and a 31 segment bargraph.

# BA307E 2-wire 4/20mA 4 digit indicator

Intrinsically safe for use in all gas & dust hazardous areas

- Loop powered only 1.2V drop.
- 4 digit 15mm high display.
- Intrinsically safe ATEX, FM, cFM, INMETRO & IECEx.
- Optional backlight & alarms.
- Easy on-site scale card installation.
- ♦ IP66 front
- Root extractor and 16 segment lineariser.
- 96 x 48mm
  DIN enclosure.
- 3 year guarantee

www.beka.co.uk/ba307e



BEKA associates Ltd. Old Charlton Rd. Hitchin, Hertfordshire, SG5 2DA, U.K. Tel. (01462) 438301 Fax (01462) 453971 e-mail sales@beka.co.uk www.beka.co.uk



# **SPECIFICATION**

### Input

Current 4 to 20mA

Less than 1.2V at 20°C Voltage

Less than 1.3V at -40°C

Less than 5V with optional loop powered

backlight.

Overrange ±200mA or ±30V will not damage the

indicator.

## Display

Liquid crystal, non-multiplexed 4 digit Type

15mm high.

Span Adjustable between 0 & ±9999 for a 4/20mA

. Adjustable between 0 & ±9999 with 4mA Zero

input.

Decimal point 1 of 3 positions or absent Automatic minus sign Polarity

Zero blanking Blanked apart from 0 in front of decimal point

Display may increase or decrease with increasing 4/20mA input. Direction

Reading rate 2 per second

9999 or -9999 with all decimal points flashing. Overange

### Push buttons

(Function in display mode) Shows display with 4mA input Shows display with 20mA input

'P Displays input in mA or a % of span, has a modified function when alarms are fitted. Έ'

Used for tare function

# Accuracy at 20°C

Linear Root extracting

Temperature effect on: Zero

Span Series mode rejection ±0.02% of span ±1digit ±16µA at input ±1 digit.

Less than 25ppm of span/°C Less than 50ppm of span/°C

Less than 0.05% of span error for 1mA pk to pk 50 or 60Hz interference.

### Intrinsic safety Europe ATEX

Code

Group II Category 1GD Ex ia IIC T5 Ga Ex ia IIIC T80°C Da IP20 Tamb = -40 to  $70^{\circ}$ C

Input parameters

Uli 30V dc 200mA li 0.84W

Complies with requirements for Output parameters

simple apparatus. Cert. No. ITS11ATEX27254X

(Special conditions only apply for use in

Group IIIC conductive dusts)

USA FM

Standard 3610 Entity Code CL I: Div 1 Gp A, B, C, & D

T5 @ 70°C

Standard 3611 Nonincendive Code CL I, II, III: Div 2 Gp A, B, C, D, E, F & G

T5 @ 70°C 3041487

Canada cFM

Cert. No

File

3041487C File

International IECEx

Ex ia IIC T5 Ga Code

Ex ia IIIC T80°C Da IP20 Tamb = -40 to 70°C IECEx ITS11.0015X

(Special conditions only apply for use in

Group IIIC conductive dusts)

#### **Brazil INMETRO** NCC 12.0969X

### Environmental

Operating temp -40 to 70°C -40 to 85°C Storage temp

Humidity to 95% at 40°C noncondensing

Vibration Report available Front IP66, rear IP20 Enclosure Complies with 2004/108/EC **FMC** 

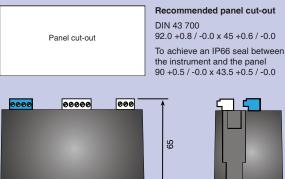
### Mechanical

Screw clamp for 0.5 to 1.5mm<sup>2</sup> cable, Terminals

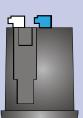
removable terminal blocks.

Weight 0.2kg

# DIMENSIONS (mm)

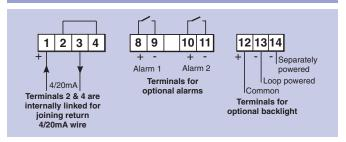






Terminals for optional backlight and alarms are shown in outline

# TERMINAL CONNECTIONS



# Accessories

Backlight Loop powered

Separately powered

Alarms

Two alarm outputs each of which may be independently configured as a high or low alarm contact with a NO or NC output. Isolated solid state switch complying with Output requirements for simple apparatus.

Ron Roff  $5\Omega + 0.7V \text{ max}$  $1M\Omega \ min$ 

Printed scale card

Blank card fitted to each Indicator can be supplied printed with specified units of measurement.

Green, may be loop or separately powered.

Indicator input voltage 5V max.

9V at 22.5mA from IS interface

Pack of printed scale cards

Contains 26 common units of measurement

and four blanks.

Tag legend

Specified tag number or application thermally printed onto rear of the instrument.

# **HOW TO ORDER**

Model number Display mode Display at: 4.000mA 20.000mA

Please specify BA307F

Linear, root or lineariser'

Include position of decimal point & sign if negative, plus intermediate points if linearisation is required."

Accessories Please specify if required INMETRO

Certification Display backlight Backlight Dual alarms Alarms Legend required Scale card Tag Legend required

Will be set to display 0.0 at 4mA and 100.0 at 20mA with a linear display if calibration information is not supplied. Can easily be recalibrated on-site.