



Features

- Integral selector switch
- True RMS measurement
- Slide-in dials
- Scaled for customer VT or CT primary values
- DIN 72 and DIN 96 models
- Terminal cover as standard
- Shock resistant sprung pivot and jewel movement
- x2 overload ammeters

Benefits

- Space and time saving
- Competitive cost
- Local indication.
- Ease of installation
- Low maintenance
- Customised options and features

Applications

- Switchgear
- Distribution systems
- Generator sets
- · Control panels
- Energy management
- Building management

Compliant with

• IEC61010-1B2001. EMC and LVD

Moving Iron AC Ammeters and Voltmeters with Selector Switch

These 96mm and 72mm units offer Class 1.5 true RMS measurement of three-phase AC voltage or current with various switch notation options. The integral selector switch eliminates the necessity for a separate selector switch, saving valuable panel space and providing installation benefits. Both ammeters and voltmeters feature a slidein dial, scaled for VT or CT values to suit application primary values.

These robust moving iron meters incorporate a clapper type repulsion design which utilises a pivot, hairspring and jewel movement. The bottom jewel is oil filled to provide damping while the top is sprung for resilience. Voltmeters are manufactured with internal voltage dropper resistors.

Product Codes - AC Ammeters with Selector Switch

Code	Case size	Full scale deflection	Switch notation
E243-02E-G-LS**-C7-AMP3	72mm	0/5 A AC	OFF L1 L2 L3
E244-02E-G-LS**-C7-AMP3	96mm	0/5 A AC	OFF L1 L2 L3
E243-022E-G-LS**-C7-AMP3	72mm	0/5/10A AC	OFF L1 L2 L3
E244-022E-G-LS**-C7-AMP3	96mm	0/5/10A AC	OFF L1 L2 L3
E243-02E-G-LA**-C7-AMP3	72mm	0/1 A AC	OFF L1 L2 L3
E244-02E-G-LA**-C7-AMP3	96mm	0/1 A AC	OFF L1 L2 L3
E243-022E-G-LA**-C7-AMP3	72mm	0/1/2A AC	OFF L1 L2 L3
E244-022E-G-LA**-C7-AMP3	96mm	0/1/2A AC	OFF L1 L2 L3

^{**}Insert applicable CT primary value.

Product Codes - AC Voltmeters with Selector Switch

Code	Case size	Full scale deflection	Switch notation	3- phase
E243-02Q-G-PM**-C7-SW6	72mm	0/120V AC	OFF L1L2 L2L3 L3L1	3W
E243-02Q-G-PZ**-C7-SW6	72mm	0/150V AC	OFF L1L2 L2L3 L3L1	3W
E243-02Q-G-PZ-PZ-C7-SW6	72mm	0/150V AC	OFF L1L2 L2L3 L3L1	3W
E243-02Q-G-RX-RX-C7-SW6	72mm	0/300V AC	OFF L1L2 L2L3 L3L1	3W
E243-02Q-G-SF-SF-C7-SW3	72mm	0/500V AC	L1L3 L1L2 L2L3 L3N L2N L1N	4W
E243-02Q-G-SJ-SJ-C7-SW3	72mm	0/600V AC	L1L3 L1L2 L2L3 L3N L2N L1N	4W
E244-02Q-G-PZ**-C7-SW6	96mm	0/150V AC	OFF L1L2 L2L3 L3L1	3W
E244-02Q-G-PZ-PZ-C7-SW6	96mm	0/150V AC	OFF L1L2 L2L3 L3L1	3W
E244-02Q-G-RX-RX-C7-SW6	96mm	0/300V AC	OFF L1L2 L2L3 L3L1	3W
E244-02Q-G-SF-SF-C7-SW3	96mm	0/500V AC	L1L3 L1L2 L2L3 L3N L2N L1N	4W
E244-02Q-G-SF-SF-C7-SW3	96mm	0/600V AC	L1L3 L1L2 L2L3 L3N L2N L1N	4W

^{**}Insert applicable VT primary and secondary value, e.g. 15kV/110V.

Product Codes - Options

Description

Non reflecting glass window

Polycarbonate shatterproof window

Red supplementary pointer, externally adjustable

Red index mark (triangle)

Please state any required options at time of ordering.



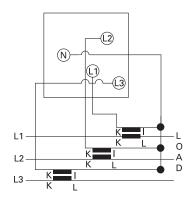
General Specifications

Accuracy:	1.5% of full scale deflection (FSD)	
Input rating:	Ammeter: 1A, 5A 1/2A or 5/10A moving iron, direct	
	connected Voltmeter: 120, 300, 500 and 600V AC	
Frequency:	50 or 60Hz (400Hz on request)	
Burden at 50Hz:	Ammeters: 0.5VA	
	Voltmeters: 4-5VA max	
Overload ammeter:	2 x In continuous for 2 minutes, 4 x In for 1 minute	
Overload voltmeter:	1.2 x continuous	
	2 x for 5 seconds	
Movement:	Moving iron shock resistant sprung pivot and jewel	
Scale length:	DIN72: 54mm	
	DIN96: 97mm	
Enclosure style:	Panel mount to DIN42700	
Enclosure material:	Grade UL94 VO	
Bezel style:	Black matt DIN43802	
Window:	Standard sheet glass	
Terminals:	M4 captive screw clamp	
Fixing:	2 corner fixing clamps with tensioning thumb screws	
Mounting position:	Vertical mount to DIN16257, inclination of dial	
	surface ±15%	
Damping time:		
Compliant with:	IEC61010-1B2001, CAT III 600V, EMC and LVD	
Operating temperature:	-20°C to +55°C	
Storage temperature:	-40°C to +75°C	
Calibration temperature:	23°C	
Relative humidity:	95% (non condensing)	
Dimensions:	96DIN: 96mm high x 96mm wide x 63mm deep	
	72DIN: 72mm high x 72mm wide x 63mm deep	
Panel cut out:	DIN96: 92mm x 92mm	
	DIN72: 68mm x 68mm	
IP protection:	IP40	
Weight:	E243-02E 275g E243-02Q 300g	
	E244-02E 360g E244-02Q 390g	



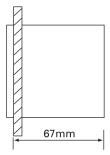
Connections


AC Ammeters with Selector Switch




Dimensions

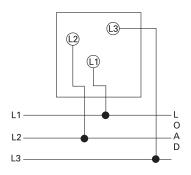
72DIN Models



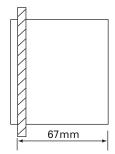


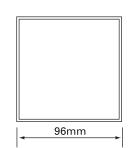



AC Voltmeters 3-phase 3-wire



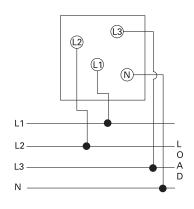
96DIN Models







AC Voltmeters 3-phase 4-wire





DIN PANEL METERS - SHORT SCALE



Features

- A range of the most popular short-scale measuring instruments in 4 case sizes
- Shock resistant sprung pivot and jewel movement
- Terminal covers supplied as standard
- EMC hard frequency meters are fully EMC and LVD compliant
- 1/4" 'fast on' terminals available

Benefits

- Low cost
- Local indication
- · Ease of installation
- Minimal training
- Low maintenance
- Customised options and features

Applications

- Switchgear
- Distribution systems
- Generator sets
- Control panels
- Energy management
- Building management
- Utility power monitoring
- Process control
- Motor control

A range of 48, 72, 96 and 144mm DIN style panel meters measuring all electrical parameters and featuring moving coil or moving iron movements. All meters incorporate slide-in dials and terminal covers as standard. A range of customised options is available.

Movements

Moving Coil Meter

Centre cored, self shielding moving coil movement, using pivots, hairsprings and sprung jewels. Seven variations have been designed in movement ranges: all intermediate ranges are achieved by shunting the next lowest range. All DC voltmeters are 1000 ohms per volt, rectified product run at 900 ohms per volt, millivolt meters use the 5 milliamp movement.

Moving Iron Meter

Clapper type repulsion design using pivots, hairsprings and jewel movements. The bottom jewel is oil filled to provide damping while the top is sprung for resilience. All voltmeters are manufactured with external voltage dropper resistors to substantially reduce the self heating effects.

Frequency Meter

Meter uses a 100 microamp 4000 ohm movement driven by an EMC hard frequency conversion circuit.

Dials, Scales and Pointers

Standard dials are white matt with black printed scales and bar knife-edge pointers. Black dials with white or yellow scales and pointers are also available. Interchangeable slide-in dials are used on the E242, E243, E244 and E246 90° moving iron, moving coil and frequency meter models.

General options include red supplementary pointers, red indexes (quadrant scales), red, green or blue lines, bands or segments, finely spaced divisions, multi-scales, special scales and captions to customer's requirements.

Specifications

Type of instrument	Moving iron for current and voltage	Moving coil for current and voltage	Moving coil with rectifiers for current and voltage	Moving coil with built-in transducer for frequency measurement	Maximum demand indicators	Combined MD with moving iron movement
Format	48 x 48mm 72 x 72mm 96 x 96mm 144 x 144mm	48 x 48mm 72 x 72mm 96 x 96mm 144 x 144mm	48 x 48mm 72 x 72mm 96 x 96mm 144 x 144mm	72 x 72mm 96 x 96mm 144 x 144mm	72 x 72mm 96 x 96mm	96 x 96mm
Movement type	Sprung pivot jewel with silicon oil damping	Sprung pivot jewel with eddy current damping	Sprung pivot jewel with eddy current damping	Sprung pivot jewel with eddy current damping	Sprung pivot jewel with silicon oil damping	Sprung pivot jewel with silicon oil damping
Burden	0.5VA-15A then 0.8VA voltmeters 4.5VA	See detailed specifications	See detailed specifications	See detailed specifications	2.5VA	3VA
Accuracy	1.5% to DIN43780	1.5% to DIN43780	2.5% to DIN43780	0.5% to DIN43780	3%	3% on MDI 1.5% ammeter
Input type	AC current or voltage	DC current or voltage	AC current or voltage	AC voltage	AC current	AC current
Measuring range	6-600V 100mA-100A 48mm only up to 40A	50mV-600V 100μA-40A, 48mm only 25A	15-600V 1mA-100mA and 1A & 5A	57.7V @ 45Hz 500V @ 44Hz	0-1/1.2A or 0-5/6A 8, 15 or 20 minute delays	1-6A 8, 15 or 20 minute delays 0-5A/6A instantaneous
Dielectric voltage withstand test	3kV AC	3kV AC	3kV AC	3kV AC	3kV AC	3kV AC



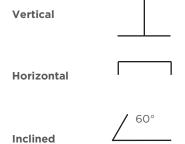
Approvals

• Lloyds:

03/00055 - Moving coil meters 03/00056 - Moving iron meters 03/00057 - Frequency meters

• UL file No E203000

DIN16257 symbol meaning for calibration position



Inclination of dial surface.

Required orientation must always be stated when ordering if other than vertical mounting is required.

General Specifications

Performance:	BS EN60051	
Measuring ranges:	DIN43701	
Accuracy overload:	BS EN60051	
Dimensions:	DIN43700	
Scale marking generally to:	DIN43802	
Magnetic influence:	BS EN60051	
Safety:	BS EN61010-1	
Terminals:	Clamp strap M4 for up to 25A. Clamp strap M8 for over 25A $\frac{1}{4}$ spade terminals available for models E243 and E244	
Humidity range:	Up to 95% RH (non condensing)	
Test voltage @50Hz:	3kV RMS for 1 minute	
Ammeter ranges:	1.0/1.2/1.5/2.5/5/6 and decade multiples thereof	
Overload AC current:	x 1.2 continuous x 10 for 5 seconds	
AC voltage and frequency:	x 1.2 continuous x 2 for 5 seconds	
Standard calibration:	23°C. Calibration at other temperatures available on request	
Operating temperature:	-20°C to +60°C	
Damping time:	Less than 3 seconds	
Enclosure code:	IP52 as standard IP54 on request	
Case and base:	Grade UL94V0	
Case:	Dimensions and panel cut out conform to IEC473, DIN43700. Case made from glass filled polycarbonate self-extinguishing and non drip in accordance with UL94V-O	
Bezel:	Slim-line DIN43802, black as standard	
Bezel window:	Standard sheet glass, with zero adjusters where appropriate. Non reflecting glass or polycarbonate shatterproof windows are available	
Installation:	Installations in switchboard panel or mosaic arrangement on equipment or machine with a panel thickness of up to 40mm in a horizontal or vertical plane	
Fixing on panel:	Swivel captive fasteners, which can be fixed at either corner	
Mounting position:	Normal vertical mounting or as indicated on the scale in accordance with DIN16257. A deviation of 315° is permissible	
Insulation group:	Insulation resistance more than $5\Omega@500V$	
Environmental:	Measurement category III IEC 1010-1 Pollution degree 2 IEC 1010-1 Electrical rating 600V RMS (920V peak)	
Approvals:	EMC, LVD and Lloyds	

Dimensions

Moving coil measuring range		Moving iron measuring range	
6-60A	C=67mm	0-30A	C=64mm
>60A	C=78mm	>30A	C=67mm

Max. panel thickness = 40mm

D	A	В
48 x 48	45 x 45	4
72 x 72	68 x 68	4
96 x 96	92 x 92	4
144 x 144	138 x 138	4

